JetNet 4508f V2

Industrial 8-port Managed Fast Ethernet Fiber Switch



Overview

6-port 10/100TX and 2 100Base-FX fiber ports
 Supports Multi-mode 2KM, Single-mode 30KM

- 32Gbps Non-Blocking, 8K MAC address table
- Multiple Super Ring (recovery time <5ms), Rapid Dual Homing, Multiple Ring, and MSTP / RSTP
- VLAN, Private VLAN, QinQ, GVRP, QoS, IGMP Snooping V1/V2/V3, Rate Control, Port Trunking, LACP, Multi-Port Mirroring
- IEEE 802.1AB LLDP and Korenix NMS for auto-topology and group management
- Supports Modbus TCP/IP for Factory Automation
- Supports SNMP, Web, Telnet In-Band, Serial Out-Band Management
- Embedded Hardware Watchdog for System Auto Rescue
- Dual DC10~60V Power Input with Redundancy
- Advanced configurable Multiple-Event Alarm Output
- EN 50121-4 EMC and IEC 61373 vibration certifications for railway installations
- IP31 rugged aluminum case
- Operating temperature: -10~70°C(JetNet 4508f V2) and -40~75°C (JetNet 4508f-w V2)

The JetNet 4508f V2 is a new 8-port industrial managed Fast Ethernet Switch with advanced network performance and high system reliability, including MSR and MSTP network redundancy technologies, for ensuring real-time and high quality connectivity in various networking applications. The Ethernet switch includes 6 10/100Mbps Fast Ethernet ports with RJ-45 connectors, two 100Mbps fiber ports and 32Gbps switch fabric to provide a real time non-blocking transmission performance for satisfying the needs of long distance and high bandwidth requiring application while ensuring traffic switching without data loss.

Besides, the new system design includes a hardware based watchdog timer for keeping the operating system live. It also provides power redundancy with wide range DC10V~60V inputs for ensuring the power continuity in the system. Combining the outstanding L2 management features along with the LLDP and the Korenix NMS Intelligent NMS into the ruggedized design with IP31 enclosure and -10~70°C (JetNet 4508f V2) and -40~75°C (JetNet 4508f-w V2) wide operating temperature, JetNet 4508f V2 switches provide highly reliable and secure data transmission under severe industrial environments.

Fiber Optic for Long Distance Data Transmission

To offer enhanced reliability, stability and extended connectivity, JetNet 4508f V2 is designed with 2 fiber ports with superior characteristics, including antielectromagnetic interference, anti-moisture and antivibration capabilities. To meet your needs for various distance transmission, the fiber ports support several connection types - Multi-mode fiber with 2KM link distance or Single-mode fiber with 30KM link distance. Moreover, the fiber connector supports duplex SC /ST or simplex SC for special requests of the Wavelength Division Multiplexing (WDM) applications.

Industria

Intelligent

Rackmount PoE Plus

Switch

Industrial PoE Plus

Switch

Industrial

12-24V PoE Switcl

Industrial

PoE Switch

Rackmount

L3/L2 Switch

Gigabit Managed

Switch

Managed

Ethernet Switch

Entry-level

Switch

Wireless Outdoor AP

Embedded PoE/Router

(LINUX)

Industrial Communication

Computer (WIN/LINUX)

Ethernet I/OServe

Media

Converter

Serial Device Server

SFP Module Din Rail Power Supply

Ethernet/PoE/ Serial Board

NMS



High Performance Micro processor with embedded Hardware Watchdog Time

The JetNet 4508f V2 designed with 32 bits ARM-9E running at 180 MHz and with up to 200MIPS performance, combines an embedded hardware based watchdog timer to avoid system crashed by environmental factors, such as intense electromagnetic interference, extreme temperature variations and/ or any wrong instruction looping. This outstanding design can ensure the system stability and reliability when it installed in hardened environment.



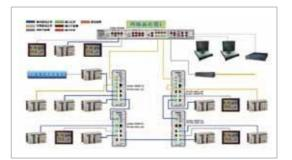
Advanced L2 Network Control Performance and Security features

The JetNet 4508f V2 provides various network control and security features to ensure the reliable and secure network connection. To optimize the industrial network environment, the switch supports Tag -based VLAN, IGMP Snooping, IEEE 802.1s Multiple Spanning Tree, IEEE 802.1w Rapid Spanning Tree, Quality of Service (QoS), Link Aggregation Control Protocol (LACP), Rate Control, Port mirror, etc. allowing users to fully handle network traffic and ensure the real-time data stream delivery. To avoid hacker's attacks and ensure the secure data transmission, JetNet 4508f V2 series features DHCP client, DHCP server with IP and MAC binding, 802.1X Access Control, SSH for Telnet security, IP Access table, port security, Private –VLAN for independent network traffic handling as well as many other security features.

Modbus TCP/IP for Factory Automation Network Enhancement

The Modbus TCP/IP protocol is supported in JetNet 4508f V2 series for factory automation applications. It enables administrator to connect to data acquisition (SCADA) system and read the switch's operating information using its own Modbus TCP/IP master program for monitoring and maintaining switch's status. With the supported Modbus TCP/IP, the JetNet 4508f V2 series become an element of factory automation such as the Programmable Logic Controller (PLC), Distributed Control System (DCS), and allow users to monitor/ maintain factory equipment on the HMI (Human Machine Interface) system, including production information and communication status. Therefore, user does not need to integrate multiple management platforms to

monitor factory equipment: with just a single JetNet 4508f V2 platform users can easily achieve enhanced monitoring and maintenance of the entire factory.



Easy-to-Configure Network Management Interface

For easy of configuration and monitoring, the JetNet 4508f V2 offers various of management interface , such as SNMP, Web Browser, In-Band Telnet and Out-Band Local serial console with command like interface.

The switch status as well as all the networking features can be enabled through these management interfaces. The failure notifications are later sent through e-mail, SNMP trap, Local/Remote system log, Fault event alarm relay.

www.korenix.com

In addition to all these management interfaces, JetNet 4508f V2 also supports Korenix View easy network management utility for achieving cost efficiency in system construction as well as the enhanced Korenix NMS, which integrates comprehensive network monitoring features for auto topology discovery, device auto discovery, group IP address change and firmware upgrade.

│ Comprehensive Redundant Solutions – Multiple Super Ring (MSR[™])

The JetNet 4508f V2 supports new generation ring technology - MSR[™] (Multiple Super Ring), which includes various new technologies for different network redundancy applications and structures. It allows aggregating up to 4 Fast Ethernet Rings. With the MSR[™] technology, a node can be configured to multiple rings with the failover time in as little as 5ms and zero-second of restoration time. In addition, users can extend the ring topology by adding hundreds of JetNet series to meet the large-scale network needs without compromising the network speed.

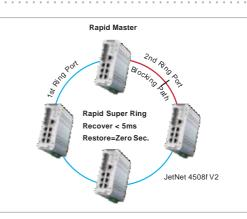
The MSR[™] also allows the JetNet series to easily connect with core management switches via standard Rapid Spanning Tree Protocol or through multiple paths or nodes to increase the reliability by RD[™] (Rapid Dual Homing) technology. By integrating MSR[™] and Link Aggregation Control Protocol (LACP) the JetNet series can enhance the link availability and increase the overall link capacity. Two or more Fast Ethernet connections are combined in order to increase the bandwidth and to create a resilient and redundant link.

	11/55	A-C Multipl	e Super Ring	
Rapid Dua	I Homing	MultiRing	_	Trunk

Rapid Super Ring	Rapid Dual Homing	MultiRing	TrunkRing
 Ring Master auto-select Seamless restoration Ring Failure alarms/LED Failed ring port together with Ring Master Millisecond Recovery Time Backward compatible with legacy Super Ring 	 Multiple Uplink Paths One to One upper, Many to One upper, One to Many upper switches Seamless Restoration Korenix Patent protected 	 Couple 2 rings with shared unit Multiple up to 4 100M rings Korenix Patent protected 	 Integrate Port Trunk/ LACP with MSR, RSR Load balancing of ring Ports Backup with each other Korenix Patent protected

Rapid Super Ring (RSR[™]) Technology

Rapid Super Ring is the 2nd generation of Korenix Ring Redundancy technology. The recovery time is greatly improved from 20ms to few ms for both copper and fiber rings. The Ring master can be auto-selected by RSR engine. The 1st ring port of the R.M. is the primary path while the 2nd ring port of the R.M. is the block path. Once the primary path fails, the 2nd path will be recovered within few ms. Besides; the restoration time is also shortened to zero in the R.M. auto-selection mode.



A Beijer Electronics Group Company

www.korenix.com

Media Converter

Server

Serial Device

SFP Modul

Power Supply

Din Rail

Industrial

Intelligent NMS

PoE Plus

Switch

Industrial PoE Plus

Switch

Industrial 12-24V

PoE Swite

Industrial

PoE Switch

Rackmount L3/L2 Switch

Gigabit Managed Switch Managed Ethernet Switch Entry-level Switch Wireless Outdoor AP Embedded PoE/Router (LINUX) Industrial Communication Computer (WIN/LINUX) Ethernet/PoE/ Serial Board Ethernet I/O Serve



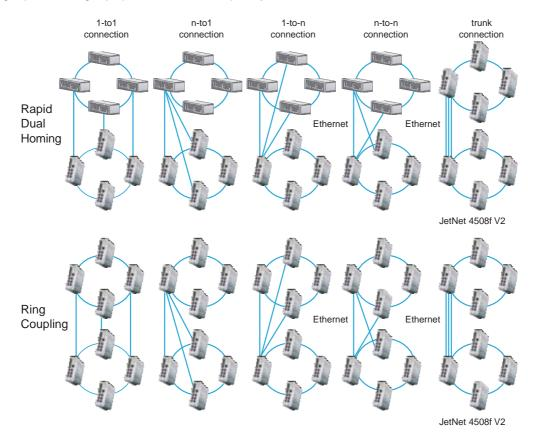
Seamless Ring Port Restoration[™]

Seamless restoration is a new Korenix patented technology which can restore a failed ring without causing any loop problem, topology change and packet loss. With zero second restoration time, this mechanism eliminates any unstable status and guarantees the applications running non-stop.

Rapid Dual Homing (RDH[™]) Technology

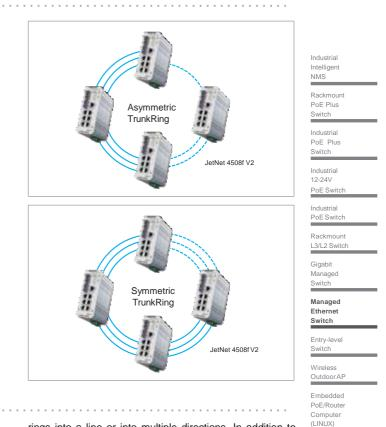
Rapid Dual Homing is also an important feature of Korenix new generation Ring technology. It supports ring coupling with other vendors devices. Moreover, providing easy configuration and multiple redundancies, the failover time is much faster and the restoration time is zero ms. Uplinks can be auto detected and gathered into groups. In each group uplinks are sorted into primary,

secondary and standbys based on their link speed. The uplink with the highest speed is more likely to be active path for data transmission. Link aggregation is also integrated into RDHTM. An uplink connection can be a single link or several links aggregated as a trunk, which provides better redundancy and link capacity.



TrunkRing[™]

TrunkRing is a new feature in MSR which merges the two technologies of RSR and link aggregation. It takes advantages of aggregation to enhance the link redundancy, while increasing the link speed. The ring will open only if all the aggregated links are broken. Link aggregation can be achieved by either static trunk or LACP. Not all the link sections in a TrunkRing need to be the same. Ring links can be either symmetric or asymmetric. Some are a single path, and the others are aggregated by links where the number of links in a trunk group can be different. Users can enhance the link redundancy at different locations in accordance to the need. The link with less speed is more likely to be used as the backup path for restoring the network to full play capacity.



MultiRing[™]

The MultiRing[™] provides easier connectivity between two ring networks. The simplest example is to connect two rings by a single device. Depending on the number of ports and the speed, the JetNet 4508f V2 can connect as a 100Mbps ring and uplink with JetNet 5010G or higher level Korenix Industrial Switch. As shown in the below figure, MultiRin[™] technology simply extends the network topology by linking multiple rings into a line or into multiple directions. In addition to extensibility, MultiRing[™] has great diversity of various ring technologies. When MultiRing[™] enabled, JetNet 4508f V2 can connect RSR rings, TrunkRing[™] and a Super Ring together and simultaneously provide more Fast Ethernet Ring connectivities. This provides extensibility to new technologies while keeping the great backward compatibility.

JetNet 4508f V2

letNet 5010G


JetNet 4508f V2

Ring-C

Ring-A

JetNet 4508f V2

Ring-B





www.korenix.com

Industrial Communication

Computer (WIN/LINUX)

Ethernet/PoE/

Serial Board

Ethernet

I/O Serve

Media Converter Serial Device Server SFP Module

Din Rail Power Supply



Link Aggregation Control Protocol

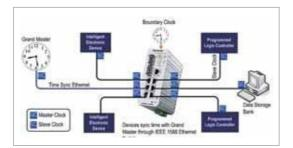
Link Aggregation Control Protocol allows users grouping multiple Ethernet ports in parallel to increase the link bandwidth. The aggregated ports can be viewed as one physical port, so that the bandwidth is higher than just one single Ethernet port. The member ports of the same trunk group can balance the loading and backup with each other. The LACP feature is usually used when higher bandwidth is needed for the backbone network. This is a cost-effective way for transferring much more data. If the trunk port is also assigned as a ring port, it will become a TrunkRing, which means the bandwidth of ring path has increased with port trunk technology.

Now, there is no recovery time when failure occurred. The JetNet 4508f V2 provides a simple and easy way to aggregate port bandwidth into Rapid Super Ring.



IEEE 1588 Precision Time Protocol (PTP)

The Precision Ti me Protocol is designed to synchronize time across Ethernet networks. It allows synchronization of distributed clocks to submicrosecond accuracy for devices that may have differing precision, resolution and stability. JetNet 4508f V2 supports Auto (or bindery clock), Master and Slave modes for time synchronization to achieve



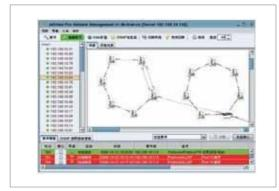
www.korenix.com

a high level of synchronization within an industrial motion-control environment with a minimum use of network and computing resources. The protocol helps for sequencing event measurements, scheduling outputs, synchronizing actuation, time-stamping, coordinating event records, etc.

IEEE 1598				
Enable				
Auto				
Auto Master				

Auto Topology Discovery & Efficient Management through LLDP and Korenix NMS

JetNet 4508f V2 supports topology discovery or LLDP (IEEE 802.1AB Link Layer Discovery Protocol) function that can help users to discover multi-vendor's network devices on the same segment by an NMS system, which support LLDP function. With LLDP function, NMS can easily maintain the topology map, display port ID, port description, system description, VLAN ID, etc.. Once a link failure happens, the topology changed events are updated to the NMS to help users easily maintain the network system. Besides the SNMP and LLDP protocols, JetNet 4508f V2 series efficiently works with the Korenix patented Korenix NMS, which in addition to the auto-topology discovery, also delivers MSR[™] group management, group IP assignment, firmware upgrade, configuration file backup/ restore ,SNMP MIB Browser /compile, etc. Furthermore, users can export the topology map to diverse formats,



such as JPG, BMP, PNG and PDF, for easily managing and trouble-shooting the network. The user-friendly software allows administrators to discover devices automatically and efficiently manage the performance of the industrial network.


Rugged Design for Harsh Environments

The JetNetf 4508f V2, compliant with the electromagnetic conformance requirements of industry application, provides a high level electromagnetic susceptibility exceeding the requirements of railway EMC standard - EN 50121-4, IEC 61373 as well as Traffic control and Heavy industrial standards with distinguished electrical slow transient (Surge), Radio-Frequency Electromagnetic Field (RS),

JetNet 4508f V2 Appearance

Electrical Fast Transient (EFT) protection.

Equipped with a rugged aluminum case with high thermal-conductivity design, it is capable of resisting $-10 \sim 70$ °C (JetNet 4508f V2) and $-40 \sim 75$ °C (JetNet 4508f-w V2) wide temperature ranges while providing reliable connectivity under harsh industrial environments.



A Beijer Electronics Group Company

www.korenix.com

Industrial

Intelligent

Rackmount PoE Plus

Switch

Industrial

PoE Plus Switch

Industrial

PoE Swite

Industrial PoE Switch

Rackmount

L3/L2 Switch

Gigabit

Managed Switch

Managed

Ethernet Switch

Entry-level Switch

Wireless Outdoor AF

Embedded PoE/Router

(LINUX)

Industrial

Computer (WIN/LINUX)

Ethernet I/OServe

Media

Server

Converte

Serial Device

SFP Modul

Din Rail Power Supply

Communication

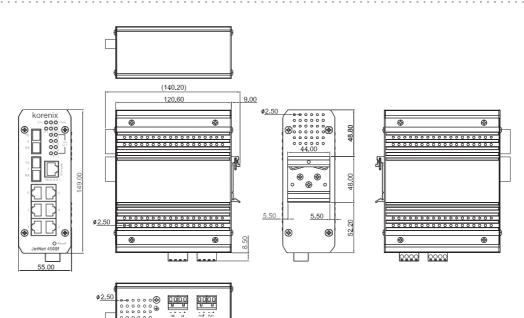
Ethernet/PoE/ Serial Board

12-24V

NMS



Dimension (Unit = mm)



Specification

Technology

Standard: IEEE 802.3 10Base-T Ethernet

IEEE 802.3u 100Base-TX Fast Ethernet IEEE 802.3x Flow Control and Back-pressure IEEE 802.1AB Link Layer Discovery Protocol (LLDP) IEEE 802.1p Class of Service (CoS)

IEEE 802.1Q VLAN and GVRP

IEEE 802.1QinQ

IEEE 802.1D-2004 Rapid Spanning Tree Protocol (RSTP) IEEE 802.1s Multiple Spanning Tree Protocol (MSTP) IEEE 802.3ad Link Aggregation Protocol (LACP) IEEE 802.1x Port Based Network Access Protocol IEEE 1588 Precision Time Protocol (PTP)

Modbus TCP/IP Performance

Switch Technology:

Store and Forward Technology with 1.6Gbps Switch Fabric. **System Throughput:**

26 Mega packets per second, 64 bytes packet size 14,880 pps for 10Base-T

148,800 pps for 100Base-TX (PPS: Packet Per Second) CPU performance: 32 bits ARM-9E running at 180 MHz and performance up to 200MIPS; Embedded hardware based watchdog timer.

System Memory: 8M bytes flash ROM, 64M bytes SDRAM. Transfer packet size64 bytes to 1522bytes (includes 1522 bytes VLAN Tag).

MAC Address: 8K MAC address table.

Packet Buffer: 1M bits shared memory for packet buffer. Transfer performance: 14,880 pps for Ethernet and 148,800 pps for Fast Ethernet

Relay Alarm: Dry Relay output with 1A /24V DC ability. It supports multiple event reply function to alert either one of event occurred – power, port link, DI/Ring status change,Ping Reset or perform routing relay on/off behavior. Digital Input (DI):

One Digital Input with Photo Copular isolation Digital Hi: DC 11V~30V Digital Low: DC 10V~0V

System Management

Configuration and monitoring interface: Supports 4 configuration and monitoring interfaces: RS-232 serial console, Telnet, SNMP and Web Browser interface The RS-232 and Telnet interfaces support Cisco like instructions

System upgrade/Backup: Provides TFTP/Web interface for firmware upgrade and configuration backup, restore Telnet & Local Console: Supports command line interface with Cisco like commands and maximum 4 sessions; the telnet interface also supports SSH

SNMP: Supports v1, v2c, V3 with SNMP trap function, trap station up to 4 and can be manually configured the trap server IP address

SNMP MIB: MIBII, Bridge MIB, Ethernet-like MIB, VLAN MIB, IGMP MIB, Korenix Private MIB

www.korenix.com

Industrial L2 / L3 Rackmount / Rail Ethernet Switch

Korenix Utility: Supports Korenix View and Korenix NMS with IEEE 802.1AB Link Layer Discovery Protocol for device finding and link topology discovery

Network Time Protocol: Supports NTP protocol with daylight saving function and localize time sync function.

Management IP Security: IP address security to prevent unauthorized access

E-mail Warning: 4 receipt E-mail accounts with mail server authentication

System Log: Supports both Local or remote Server with authentication

Network Performance

IEEE 802.3x: Flow control pause frame supports on 10/100bps with Full Duplex and Back-pressure supports on 100 / 10Mbps Half Duplex only

Port Configuration: Port link Speed, Link mode, current status and enable/disable

Port Trunk: IEEE 802.3ad port aggregation and static port trunk; trunk member up to 4 ports and maximum 4 trunk groups.

VLAN: IEEE 802.1Q Tag VLAN with 256 VLAN Entries and provides 2K GVRP entries

3 VLAN link modes- Trunk, Hybrid and Link access **Private VLAN:** Direct client ports in isolated/community VLAN to promiscuous port in primary VLAN

QinQ: Double VLAN Tag in an Ethernet frame

Class of Service: IEEE 802.1p class of service; per port 4 priority queues.

QoS (Quality of Service): Supports 4 physical queues, weighted run robin queuing (WRR 8:4:2:1) and Strict Priority scheme, which follows 802.1p COS tag and IPv4 ToS/ Diffserv information to prioritize the traffic of your industrial network.

IGMP Snooping: IGMP Snooping v1/v2 /v3 for multicast filtering and IGMP Query mode; also support unknown multicasting process forwarding policies- drop, flooding and forward to router port.

Rate Control: Ingress filtering for Broadcast (Broadcast Storm Control), Multicast, Unknown DA or all packets. Egress filtering for all packet types.

Port Mirroring: Online traffic monitoring on multiple selected ports

Port Security: Port security to assign authorized MAC to specific port

DHCP: DHCP Client, DHCP Server with IP & MAC Address binding and DHCP agent (option 82).

IEEE 802.1x: Port based network access control Radius: Login by Radius account/password, Key for Radius Server Authentication

Modbus TCP/IP: Supports open protocol- Modbus TCP/ IP with function code group -4 for factory automation application.

Network Redundancy

Multiple Super Ring (MSR)[™]: New generation Korenix Ring Redundancy Technology, Includes Rapid Super Ring, Rapid Dual Homing, TrunkRing[™], MultiRing[™] and backward compatible with legacy Super Ring[™]

Rapid Dual Homing (RDH)[™]: Multiple uplink paths to one or multiple upper switch TrunkRing[™]: Integrate port aggregate function in ring path to get higher throughput ring architecture **MultiRing[™]**: Couple or multiple up to 16 Rapid Super

Rings, JetNet 4508f V2 supports up to 4 Fast Ethernet Ring in one Switch

IEEE802.1d: IEEE802.1D-2004 Rapid Spanning Tree Protocol. Compatible with Legacy

Rapid Spanning Tree: Spanning Tree and IEEE 802.1w IEEE802.1s ^{Note-1}: Supports multiple RSTP deployed in a VLAN or multiple VLANs.

Multiple Spanning Tree: IEEE802.1s MSTP, each MSTP instance can include one or more VLANs

Interface

Enclosure Port: Fast Ethernet communication port: RJ-45 connector RS-232 console interface: RJ-45 connector 100Mbps Fiber interface: SC or ST (by request) DI/DO port: 4-pin removable terminal block Power port: 4-pin removable terminal block **Cables:** 10Base-T: 2-pairs UTP/STP Cat. 3, 4, 5 cable, EIA/TIA-568B 100-ohm (100m)

100 Base-TX: 2-pairs UTP/STP Cat. 5 cable, EIA/TIA-568B 100-ohm (100m) JetNet 4508f-m V2: multi-mode, 50~62.5/125um, 2KM

JetNet 4508f-s V2: single mode, 8~10/125um, 30KM **Fiber port characteristics:**

JetNet 4508f-m V2 Wavelength:1310nm

Tx power: -20dBm ~ -14dBm

Rx sensitivity: -31dBm ~ 0dBm

Link Budget: 11dB JetNet 4508f-s V2

Wavelength: 1310nm Tx power: -15dBm ~ -8 dBm

Rx sensivity: -34dBm ~ 0 dBm

Link Budget:19dB RS-232 serial interface: Supports Cisco like command

line interface for out-band management

System Diagnostic LEDs System:

Power status (Green): On (power is on applying) Digital Input (Green): On (Digital signal is detected) Alarm Output (Red): On (Output conductor is formed as a close circuit)

System (Green): On (the system is ready), Blinking (system is on firmware upgrade progress)

Ring Status: Green on (Ring normal) / Blinking (Ring with wrong port), Yellow on (Ring abnormal) / Blinking (device's ring port failed)

Fast Ethernet port: Link (Green On) / Activity (Green Blinking)

Power Requirements System Power:

Redundant power input with polarity auto reverse protection Input Range: 10~60V DC

System Type: Positive or Negative power source **Power Consumption:** 15Watts / DC 24V

PoE Plus Switch Industrial 12-24V PoE Switch Industrial PoE Switch Rackmount L3/L2 Switch Gigabit Managed Switch Managed Ethernet Switch Entry-level Switch Wireless Outdoor AP Embedded PoE/Router (LINUX) Industrial Communication Computer (WIN/LINUX) Ethernet/PoE/ Serial Board Ethernet I/OServer Media Converter Serial Device

Industrial

Intelligent

Rackmount

PoE Plus

Switch

Industrial

NMS

Server

SFP Module

Din Rail Power Supply

JET NET

Mechanical

Installation: DIN Rail Mounting or Wall Mounting Case: Aluminum metal case with grade 31 protection Dimension (mm): 55(W) x 149(H) x 131.2 (D) / with DIN Rail Clip 55(W) x 149(H) x 120.6(D) / without DIN Rail Clip Weight: 0.885kg without package

Environmental

 $\label{eq:operating temperature:} \begin{array}{l} -10 \sim 70\,^\circ\text{C} \mbox{ (JetNet 4508f V2)} \\ -40 \sim 75\,^\circ\text{C} \mbox{ (JetNet 4508f-w V2)} \\ \mbox{Operating Humidity: } 0\% \sim 95\%, \mbox{ (non-condensing)} \\ \mbox{Storage Temperature: } -40 \sim 85\,^\circ\text{C} \\ \mbox{Hi-Pot: } AC \mbox{ 1.5KV for all ports and power} \end{array}$

Regulatory Approvals

EMI: FCC Class A, CE/ EN55022 Radiation, Conduction, Heavy Industrial IEC/EN 61000-6-2, EMS: IEC 61000-4-2, IEC 61000-4-3, IEC 61000-4-4, IEC 61000-4-5, IEC 61000-4-6, IEC 61000-4-8, IEC 61000-4-9, Heavy Industrial IEC/EN 61000-6-4 Railway EMC: EN 50121-4, EN 50121-1, IEC 61373 UL: IEC 60950-1 Railway Vibration/Shock: IEC 61373 Free Fall: IEC60068-2-32 with package ^{Note-3} MTBF: 661,248 Hours, MIL-HDBK-217F GB standard Warranty: 5 years Note-1: available in the further version software Note-2: pending Note-3: Korenix's internal testing

Ordering Information

JetNet 4508f V2 Industrial 8-port Managed Fast Ethernet Fiber Switch, -10~70°C JetNet 4508f-w V2 Industrial 8-port Managed Fast Ethernet Fiber Switch, -40~75°C Includes:

- JetNet 4508f V2 / 4508f-w V2
- Quick Installation Guide
- Documentation CD-ROM
- RS-232 console Cable